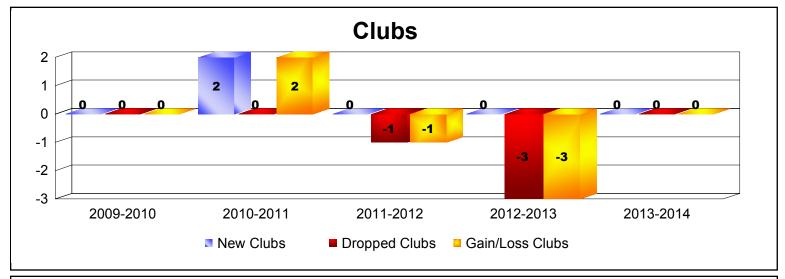
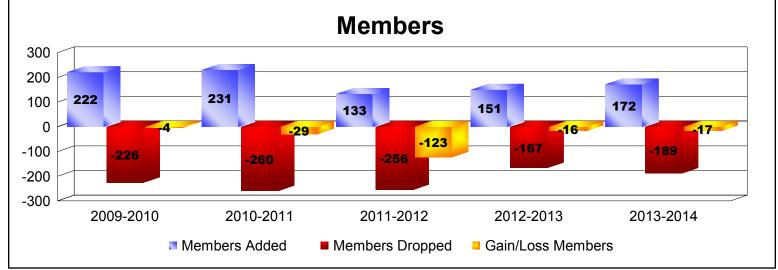
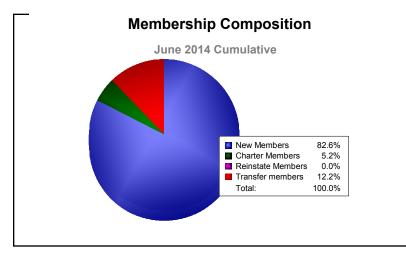
District 24 D

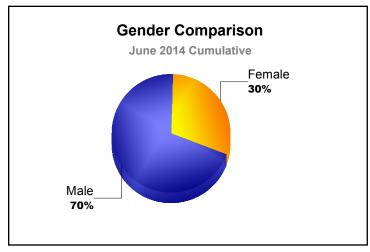
As of June 2014 Cumulative

Year	New Clubs	Dropped Clubs	Gain/ Loss Clubs	New Members	Charter Members	Reinstate Members	Transfer Members	Total Member Added	Total Members Dropped	Gain/ Loss Members
2009-2010	0	0	0	199	0	9	14	222	-226	-4
2010-2011	2	0	2	126	67	19	19	231	-260	-29
2011-2012	0	-1	-1	114	0	7	12	133	-256	-123
2012-2013	0	-3	-3	129	0	8	14	151	-167	-16
2013-2014	0	0	0	142	9	0	21	172	-189	-17
Average	0	-1	0	142	15	9	16	182	-220	-38









MBR0065 Page 1 of 1 9/2/2014 12:28:48PM